DSA 8206

www.dynacord.com





- 2 x 600 W
- Class AB
- 2 HU
- Optional Remote Control Module (RCM-810)

DYNACORD Digital System series amplifiers offer a package of reliable high output power, high efficiency and legendary pro audio performance. They are the premium choice as system drive for a variety of DYNACORD's installation loudspeakers like e.g. D-Lite, Forum, VariLine or Cobra loudspeaker families. Their comprehensive protection system includes circuitry against overheating, overload, short circuit, HF and DC as well as back-EMF. A soft start circuit compensates mains inrush current peaks and thus prevents triggering AC mains fuse when switching on the amplifier. Loudspeakers are protected by turn-on-delay relays. Using an optional RCM-810 Remote Control Module allows supervision of the amplifier and connected loudspeakers via IRIS-Net software.

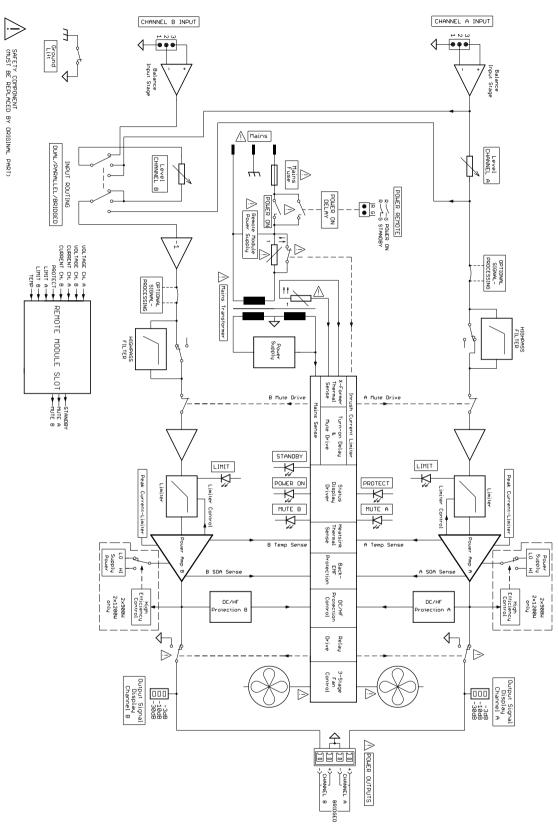
Parts included

Quantity	Component
1	Power amplifier
1	Power cord
4	Foot stand
1	Output Euroblock connector 4-pole (Phoenix, IPC 5/4-ST-7,62, 1709063, F.01U.064.830)
2	Input Euroblock connector 3-pole (Phoenix, MC 1,5/3-ST-3,5, 1840379, F.01U.011.969)

Quantity	Component
1	Power remote Euroblock connector 2-pole (Phoenix, MC 1,5/2-ST-3,5, 1840366, F.01U. 011.970)
1	Owner's manual

Technical specifications				
Load impedance	2 Ω	4Ω	8Ω	
Maximum midband output power, THD = 1%, 1 kHz, Dual channel	900 W	600 W	380 W	
Rated output power, THD < 0.1%, 20–20 000 Hz	-	500 W	250 W	
Maximum single channel output power, dynamic-headroom, IHF-A	1700 W	950 W	480 W	
Maximum single channel output power, continuous, 1 kHz	1200 W	750 W	420 W	
Maximum bridged output power, THD = 1%, 1 kHz	-	1800 W	1200 W	
Maximum RMS voltage swing, THD = 1%, 1 kHz	65.1 V	65.1 V		
Power Bandwidth, THD = 1%, ref. 1 kHz, half power at 4 Ω	10-30000 Hz	10-30000 Hz		
Voltage gain, ref. 1 kHz	32 dB			
Input Sensitivity, rated power at 8 Ω, 1 kHz	+3.1 dBu (1.11 V _{rms})	+3.1 dBu (1.11 V _{rms})		
THD at rated output power, MBW = 80 kHz, 1 kHz	< 0.03%	< 0.03%		
IMD-SMPTE, 60 Hz, 7 kHz	< 0.1%	< 0.1%		
DIM30, 3.15 kHz, 15 kHz	< 0.05%	< 0.05%		
Maximum input level	+21 dBu (8.69 V _{rms})	+21 dBu (8.69 V _{rms})		
Crosstalk, ref. 1 kHz, at rated output power	< -80 dB	< -80 dB		
Frequency response, ref. 1 kHz	10-40000 Hz (±1 d	10-40000 Hz (±1 dB)		
Input impedance, active balanced	20 kΩ	20 kΩ		
Damping factor, 1 kHz	> 300			
Slewrate	26 V/μs			
Signal-to-noise ratio (A-weighted)	> 107 dB	> 107 dB		
Output noise, A-weighted	< -71 dBu	< -71 dBu		
Output stage topology	Class AB			
Power requirements	240, 230, 120 or 10	240, 230, 120 or 100 V; 50-60 Hz (factory configured)		
Power consumption, $1/8$ maximum output power at 4Ω	630 W	630 W		
Power consumption, rated output power at 8 Ω	850 W			
Mains fuse				
• 240/230 V	T12AH	T12AH		
• 120/100 V	T25AH			
Protection		Audio Limiters, High Temperature, DC, HF, Back-EMF, Peak Current Limiters, Inrush Current Limiters, Turn-on Delay		
Signal Processing	HPF, 18 dB, switcha	HPF, 18 dB, switchable		
Cooling	Front-to-Rear, 3-Sta	Front-to-Rear, 3-Stage-Fans		
Operating temperature	5° to 40° C (40° to 105° F)			
Safety class	I			
Product dimensions (Width x Height x Depth)	et dimensions (Width x Height x Depth) 483 x 88.1 x 421.5 mm			
Net weight	14.3 kg			
* Danielline and the embiant termination the costs of the costs		alia Dari Maria an 4 O l	I. D. I. I.M. I. I. I.I.	


^{*} Depending on the ambient temperature, the unit might not operate continuously at 2 Ω load in Dual Mode or 4 Ω load in Bridged Mode. In addition input power exceeds 1.1 times rated power consumption with at 2 Ω load in Dual Mode or 4 Ω load in Bridged Mode.

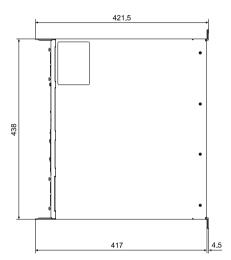


Circuit diagram









Dimensions

Ordering information

DSA 8206

High-Efficiency Class-AB Amplifier, Remote opt. 2x 600W; 2HU

Order number F.01U.076.866

Accessories

RCM-810

RCM-810 IRIS-Net Remote Control Retrofit Module for CPS Mk II and CPS Multichannel Amplifiers Order number **F.01U.101.277**

RMK-15

Rack Mount Kit for DSA and SL Amps, Length 15,5"; $1L\ /\ 1R$

Order number **F.01U.135.402**

Bosch Sicherheitssysteme GmbH Robert-Bosch-Ring 5 85630 Grasbrunn Germany

www.dynacord.com

© Bosch Sicherheitssysteme GmbH, 2013 | Data subject to change without notice Document Number F01U076866 | Vs1 | 14. Oct 2013